HAND TELEPHONE SETS — 211A, B, C, D

HANG-UP TYPE — COMMON BATTERY — CONNECTIONS WITH INDUCTION COIL TYPE SUBSCRIBER SETS

1.00 INTRODUCTION

This section covers the combination of apparatus, circuit diagrams, and connections for the 211A, B,C, and D hang-up type hand telephone sets when used with induction coil type subscriber sets for manual or dial common battery service.

2.00 GENERAL

- 2.01 The 211A,B,C, and D types may be used for all classes of service except in dial central offices where the party-on-tip station of 2-party service requires a message rate or tip party identification feature.
- 2.02 The 211B and D are the same as the 211C with the exception of the type of dial number plate furnished. The 211C has the standard dial number plate with black letters and red numerals.

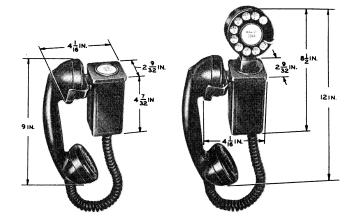


FIG. 1—211-TYPE MANUAL FIG. 2—211-TYPE DIAL

TABLE A COMBINATION OF APPARATUS

Hand Tel. Set Codes	Components					
	Handset	Handset Mounting	Dial or Apparatus Blank	Dial Mounting	Type Handset Cord	
211A-3E (As furnished)	E1E-3		Number Card Holder			
211A-3F (As furnished)	F1A-3 F1G-3				i	
211A-3F (Modified)	F4A-3	G1-3	·		H-3	
211C-3E (As furnished)	E1E-3		5 H		н-3	
211C-3F (As furnished)	F1A-3 F1G-3		5H or 6A	43A-3		
211C-3F (Modified)	F4A-3		6A			

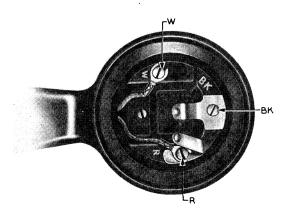


FIG. 3-F1- AND F4-TYPE HANDSET

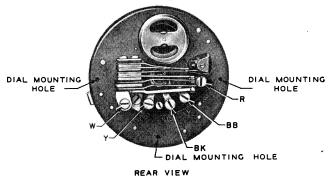


FIG. 4-5H-TYPE DIAL



FIG. 5—6A-TYPE DIAL

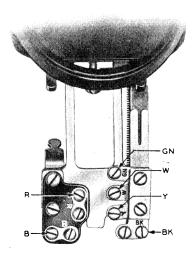


FIG. 6-G1-TYPE HANDSET MOUNTING

ASSOCIATED APPARATUS

	Class of Service	Sub. Set
TABLE B	Individual Lines 2-Party Flat Rate* 2-Party Message Rate (Manual and Dial Ring Party Only)* 4-Party Semiselective Multiparty Divided Code Regular PBX Stations 750A and 755A Keyless Stations	634A, BA 684A, BA
	4-Party Full Selective 8-Party Semiselective	634AT

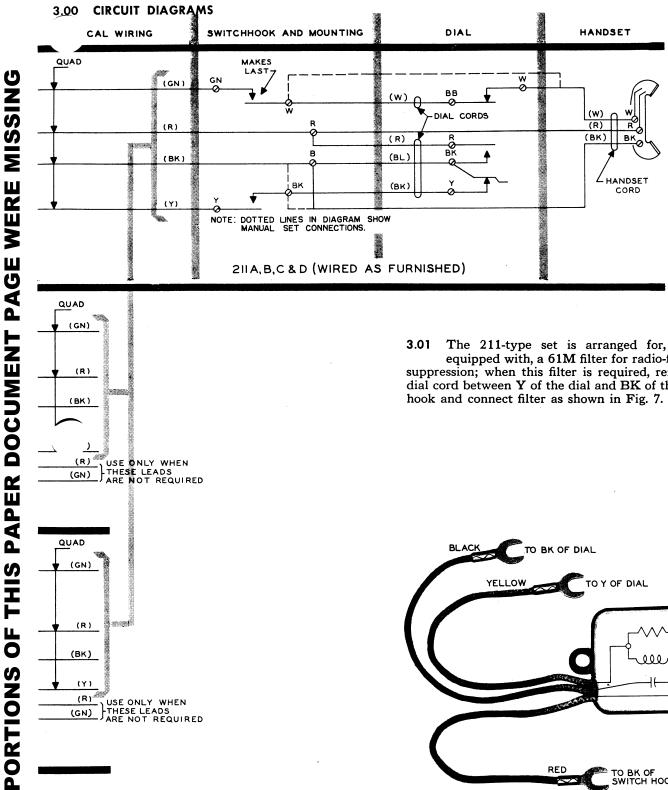
*No message rate or tip party identification can be provided for party-on-tip stations.

	Class of Service	Sub. Set
TABLE C	Individual Lines 2-Party Flat Rate* 2-Party Message Rate (Manual and Dial Ring Party Only)* 4-Party Semiselective Multiparty Divided Code Regular PBX Stations 750A and 755A Keyless Stations	634BC 684BC

*No message rate or tip party identification can be provided for party-on-tip stations. Use only where the additional pair (R and Y) is not required in the subscriber set.

	Class of Service	Sub. Set
TABLE D	Individual Lines 2-Party Flat Rate* 2-Party Message Rate (Manual and Dial Ring Party Only)* 4-Party Semiselective Multiparty Divided Code Regular PBX Stations 750A and 755A Keyless Stations *No message rate or tip party identifications	634CE

*No message rate or tip party identification can I provided for party-on-tip stations. Use only where the additional pair (R and Y) is not required in the subscriber set.



(R)

(BK)

(R) (GN)

USE ONLY WHEN THESE LEADS ARE NOT REQUIRED

The 211-type set is arranged for, but not equipped with, a 61M filter for radio-frequency suppression; when this filter is required, remove the dial cord between Y of the dial and BK of the switchhook and connect filter as shown in Fig. 7.




Fig. 7—61M FILTER CONNECTIONS